

Provider Visit History Redesign

EVISIT PRODUCT RELEASE, JUNE 2023

What is it?

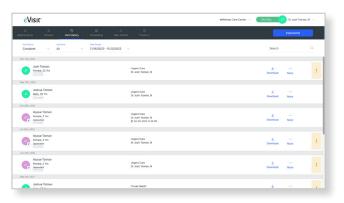
The list of visits on the 'Visit History' page is being redesigned to use a new table layout for managing visits. This new table layout will improve consistency and make it easier for providers and practice managers to manage previous visits on the visit history page.

Use the visit history page to:

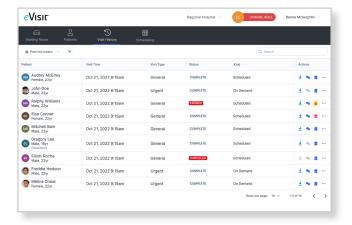
- Find information about past visits
- Chart visits (if charting is enabled)
- View chat history
- Write prescriptions (if ePrescribe is enabled)
- Download the visit summary
- Bill for a visit (if billing is enabled)

Physicians

The old visit history page:



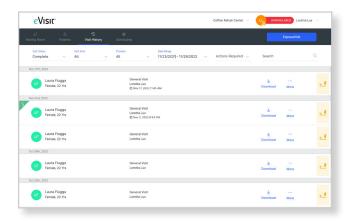
The new visit history page:



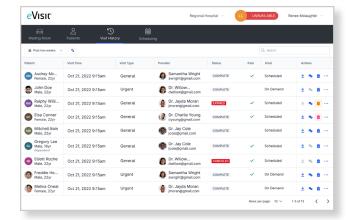
Practice Owners & Visit Managers

Users with these roles see visits for all providers in the practice.

The old visit history page:

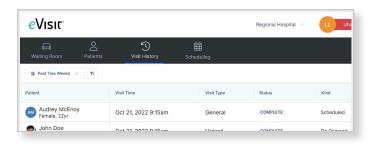


The new visit history page:

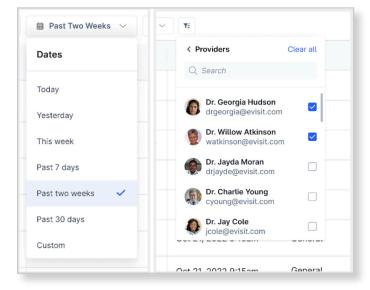


To see your visit history:

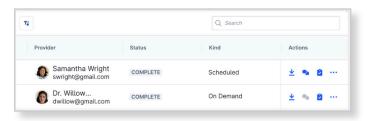
1. In the main navigation menu, click the Visit History tab



2. Use the filters to narrow in on a subset of visits (dates, provider, visit status, visit type, etc).



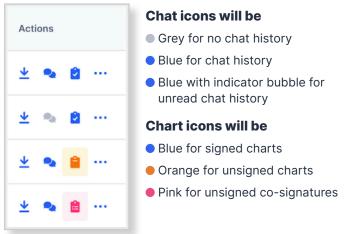
3. Or use search to find a visit by keyword.



4. The new table layout shows key visit information:



5. Use the actions (left to right) to download a summary, access chat messages, view the chart/identify unsigned charts (if you have a charting enabled), get more information (opens the sidebar).



6. If payments are enabled on the practice, you'll see a new column indicating which visits have processed payments.

